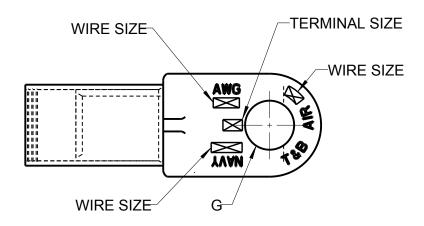
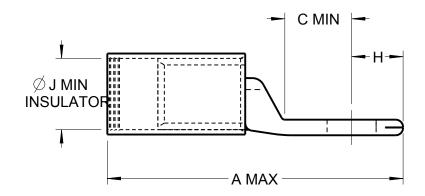
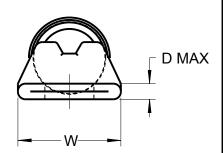


## **Sta-Kon**°









QPL-7928 LISTED: TYPE II - CLASS 1 & CLASS 2

MATERIAL: COPPER

INSULATOR: NYLON, COLOR CODED

FINISH: ELECTRO TIN, MEETS THE REQUIREMENTS OF MIL-T-10727

UL LISTED & CSA CERTIFIED FOR 600-1000V, 221°F [105°C] MAX.

TEMPERATURE

GENERAL NOTES				Thomas@Betts	
ALL DIMENSIONS ARE FOR     REFERENCE ONLY.     DIMENSIONS IN BRACKETS []	www.tnb.com			A Member of the ABB Group	
ARE IN METRIC UNITS.	DESCRIPTION: INSULATED TERMINALS ONE PIECE DESIGN FOR AIRCRAFT WIRE				
REVISIONS					
SEE ERN (2017027) FOR APPROVAL SIGNATURES & RELEASE DATE. PROJECT NO: 029C000948	ORIGINAL PROJECT NO / ( ERN NO )	SHEET NO:	REV. NO:	DRAWING NO:	
	TM401347 / ( 2011304 )	1 OF 2	1	WSD-000543	

CATALOG NUMBER	AS25036 DASH NO.	WIRE SIZE	G BOLT SIZE	<b>A</b> MAX	W	C MIN	D MAX	Н	Ø <b>J</b> MIN	
RG9711	-126		1/4"	2.07 (52.6)	00 [47 5]	20 10 01	.11 [2,8]	.34 [8,6]	.45 [11,4]	
RG9731	-127	#2 AIR	3/8"	2.07 [52,6}	.69 [17,5]	.39 [9,9]				
RG9751	-128		1/2"	2.27 [57,7}	.76 [19,3]	.53 [13,5]		.38 [9,7]		
RH9711	-129		1/4"	0.45 [54.6]		40 [40 4]		.38 [9,7]	.51 [13,0]	
RH9731	-130	#1 AIR	3/8"	2.15 [54,6]	.76 [19,3]	.49 [12,4]	.13 [3,3]			
RH9751	-131		1/2"	2.25 [57,2]		.58 [14,7]				
RJ9711	-132		1/4"		02 [24 4]	.49 [12,5]	.13 [3,3]	.41 [10,4]	.56 [14,2]	
RJ9731	-133	#1/0 AIR	3/8"	2.40 [61,0]	.83 [21.1]	.54 [13,8]				
RJ9751	-134		1/2"		.88 [22,4]	.52 [13,2]		.44 [11,2]		
RK9721	-135	#2/0 AIR	5/16"	2.53 [64,3]			.48 [12,3]			
RK9731	-136		3/8"			.93 [24,6]	E2 [42 6]	.13 [3,3]	.47 [11,9]	.62 [15,8]
RK9751	-137		1/2"			.53 [13.6]				
RL9731	-138	#3/0 AIR	3/8"	2.81 [71,4]	1 02 [26 2]	E4 [42 0]	.14 [3,6]	.51 [13,0]	.69 [17,5]	
RL9751	-139	#3/0 AIR	1/2"	2.77 [70,4]	1.03 [26,2]	.54 [13,8]				
RM9731	-140	#4/0 AIR	3/8"	3.03 [77,0]	1 12 [20 7]	.58 [14,7]	.15 [3,8]	2 01	.75 [19,1]	
RM9751	-141	# <del>4</del> /U AIR	1/2"	3.20 [81,3]	1.13 [28,7]	.69 [17,6]		.56 [14,2]		

		INSTALLING TOOLS				
CATALOG NUMBER	COLOR CODE	MS25441-1 HYDRAULIC HEAD WITH DIE SET	13642M HYDRAULIC HEAD WITH DIE SET	TBM6, TBM6S HAND TOOLS, 25000 AIR TOOL WITH DIE SET		
RG9711		MS23002-2	21710M	11824		
RG9731	RED					
RG9751						
RH9711	CLEAR		21711M	11825		
RH9731	ТО	MS23002-1				
RH9751	WHITE					
RJ9711						
RJ9731	BLUE	MS23002-1	21712M	11826		
RJ9751						
RK9721			21713M			
RK9731	YELLOW	MS23002-2		11827		
RK9751						
RL9731	RED	MS23002-3	21714M	11828		
RL9751	KED	IVI323002-3	Z1/14IVI	11020		
RM9731	BLUE	MS23002-4	21715M	11829		
RM9751	DLUL	IVIOZ000Z-4	Z I / I JIVI	11023		

www.tnb.com			Thomas Betts A Member of the ABB Group		
DESCRIPTION: INSU	JLATED	TERMIN	IALS		
ONE PIECE DESIGN FOR AIRCRAFT WIRE					
	SHEET NO:	REV. NO:	DRAWING NO:		
	2 OF 2	1	WSD-000543		